Clean City Chitose (Simplified version) City of Chitose Environmental Center Contact point for Waste-related questions

5 0123-23-2110 FAX 0123-23-2492

★Please follow the rules and use the collection point cleanly.

★Garbage collection days are different depending on garbage types.

★Please put garbage out at a collection point by 8:30a.m. on a proper collection day.

Burnable garbage















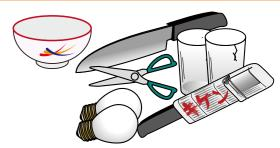
Safety hypodermic needles and other waste from home healthcare

This waste will be incinerated for sanitary purposes. Please place the waste inside PET plastic bottles, milk cartons, or similar items, mark as "キケン" and put them out with the burnable waste.



City-designated yellow bags





Sharp instruments, glass, ceramics, and light bulbs

Please wrap these in newspaper or similar materials, place them in the designated waste bags, and mark as "キケン

Do not place these in (yellow) bags for non-burnable garbage

Use a marker or other writing instrument to clearly indicate





Empty

4 types of recyclables Put them into transparent or translucent bags

Rinse containers before disposal.



the plastic recycling logo

Styrofoam trays and

other items without

(If they cannot be cleaned, dispose of as burnable garbage.)







Glass bottles used for beverages, condiments, etc.

(If they cannot be cleaned, dispose of as non-burnable garbage.)

Harmful waste Put them into transparent or translucent bags



Batteries and thermometers containing mercury



Fluorescent lights

Please place these inside boxes or other containers to prevent breakage, since they contain dangerous toxic mercury. *Dispose of incandescent light bulbs as



to reduce the risk of fire.

Spray cans, gas cartridges for portable stoves, gas lighters

Dispose of these without puncturing them, since doing so could be dangerous.



Metal items more than 3 mm thick (hammers, pliers, etc.)

B Plastic containers and packaging

City-designated translucent white bags

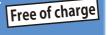


Containers marked with the plastics recycling logo
*Empty the containers of all containers. *Empty the containers of all contents, clean them, and place them in the designated bags.



Used small appliances

Place these in the collection boxes installed at community centers, welfare centers, the East City Office, or the Lake Shikotsu City Office.



Examples of items collected





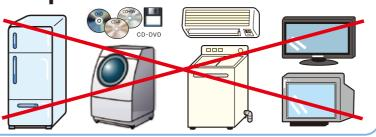






*Be sure to remove any batteries (harmful waste) from small appliances

Examples of items not collected



Bulky garbage

Garbage that does not fit into the designated garbage bags is (considered as) bulky garbage Purchase disposal stickers (300 yen each) at supermarkets before disposal

Make a request by phone

☎ 0123-23-2685 FAX 0123-26-0023

Items that cannot be collected or accepted by the city

*Items subject to the Act on Recycling of Specified Kinds of Home Appliances

(CRT tubes, LCD screens, plasma TVs, air conditioners, refrigerators/freezers, washing machines, clothes dryers)

* CRT computer displays

* Propane canisters, fireproof safes, waste tires, car batteries,

* Fire extinguishers, motorcycles, garden stones/earth/rocks (These are not regarded as garbage.)

*Items more than 2 m long or more than 100 kg in weight.